

M1153-G68S-4 (PRELIMINARY) High Power MIR AO Modulator



4121

The M1153 is a high efficiency Germanium AO modulator/low resolution deflector developed specifically to operate with high power <u>unpolarized</u> mid-IR lasers.

SPECIFICATIONS

A/R operating wavelength ranges: 2.05um or 2.5 - 5 μ m*

Interaction Material: Germanium Acoustic Velocity: 3.53mm/usec

Active Aperture: 4mmH x 9mmW

Centre Frequency (fc): 68MHz FM Bandwidth: 10MHz

Static Insertion Loss: < 6%

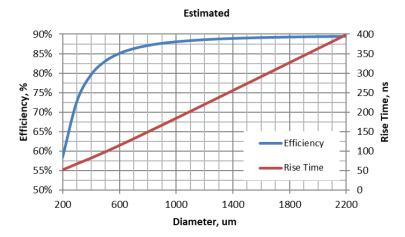
Maximum Optical Power: 200 Watts, 3mm dia. Gaussian beam

Wavelength	2.05um	3um	5um
RF Power for max D/E	W8	16W	45W
Bragg Angle	19.3mrad	28.9mrad	48.2mrad
Separation Angle	39.5mrad	57.8mrad	96.4mrad

Laser Polarization: Any

Water Cooling (Minimum): 1 Liter/Min. @ < 20°C

Typical Modulation performance at 3um:



* Optional designs are available for other wavelengths in the 2.5μm - 11.2μm range.

ALL SPECIFICATIONS SUBJECT TO CHANGE WITHOUT NOTICE

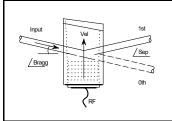
ISOMET CORP, 5263 Port Royal Rd, Springfield, VA 22151, USA.

Tel: (703) 321 8301 Fax: (703) 321 8546

E-mail: ISOMET@ ISOMET.COM Web Page: WWW.ISOMET.COM

Quality Assured. In-house: Crystal Growth, Optical Polishing,

A/R coating, Vacuum Bonding



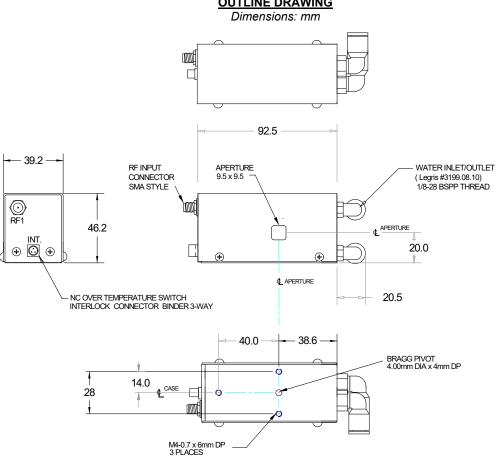
M1153-G68S-4 (PRELIMINARY)



High Power MIR AO Modulator

4121

OUTLINE DRAWING



Notes:

The M1153 requires water-cooling to prevent thermal runaway (>1L/min at < 20degC). The integral NC thermal interlock switch opens at 32 deg C.

The water cooled case parts are aluminium. (Copper case option available) It is strongly recommended that a corrosion inhibitor such as "Optishield" is added to the cooling system. See note: AN1906

DRIVERS

Modulator Driver

(7W) 552F-7-68 (25W) RFA168-1-25, (50W) RFA168-1-50

ALL SPECIFICATIONS SUBJECT TO CHANGE WITHOUT NOTICE

ISOMET CORP, 5263 Port Royal Rd, Springfield, VA 22151, USA.

Tel: (703) 321 8301 Fax: (703) 321 8546

E-mail: ISOMET@ ISOMET.COM Web Page: WWW.ISOMET.COM Quality Assured. In-house: Crystal Growth, Optical Polishing, A/R coating, Vacuum Bonding